The Corporation of the Municipality of Mississippi Mills

COMMUNITY POLICING ADVISORY COMMITTEE AGENDA <u>Tuesday, March 6, 2018</u> <u>9:30 a.m.</u>

Council Chambers, Municipal Offices

A. APPROVAL OF AGENDA

B. <u>DISCLOSURE OF PECUNIARY INTEREST</u>

C. <u>ELECTION OF OFFICERS</u>

- New Member
- Chairperson
- Vice-Chairperson
- Secretary

D. <u>APPROVAL OF MINUTES FROM PREVIOUS MEETING</u>

Approval of minutes of the Mississippi Mills Community Policy Advisory Committee meeting held on December 12th, 2017 – *Pages 1-6*

E. <u>DELEGATIONS</u>

Inspector Derek Needham
 Re: Findings from review of fatal collisions on Highway No. 7 and recommended solutions

F. REPORTS

- OPP Report Inspector Derek Needham
 - Q4 Stats Page 7
 - Q4 Stats with Clearance Pages 8-9
 - Q4 Collisions Page 10
 - PSB Complaints 4th Quarter Page 11
 - PSB 4th Quarter Calls for Service Pages 12-13
 - PSB 4th Collisions Pages 14-15

G. BUSINESS ARISING OUT OF MINUTES

- 1. Updated task chart Page 16
- 2. Further discussion regarding format and implementation of a CPAC Annual Report

H. CORRESPONDENCE

CPAC01-03-18 Lanark County Association of Police Services Board December 13, 2017 Meeting Minutes – *Pages 17-39*

CPAC02-03-18 Marie-France Lalonde, Minister, Ministry of Community Safety and Correctional Services

Dated December 22, 2017

Re: Provincial funding in support of local situation tables - Pages 40-42

CPAC03-03-18 Amanda Mabo, Clerk, Tay Valley Township Dated January 20, 2018

Re: Moving Upstream - Pages 43-47

CPAC04-03-18 AMO Policy Update – Bill 175, Safer Ontario Dated February 12, 2018

- Pages 48-51

CPAC04-03-18 The Review Magazine, dated Fall/Winter 2017 – hand out

I. OTHER BUSINESS/NEW BUSINESS

1. 2018 YTD Police Financials - Page 52

J. "IN CAMERA" SESSION

None

K. MEETING ANNOUNCEMENTS

- Next regular meeting of Community Policing Advisory Committee Tuesday, June 5th, 2018 at 9:30 a.m.
- Next Joint Lanark County PSB meeting Wednesday, April 4, 2018 at 9:30 a.m. –
 Rosedale Centennial Hall in Smiths Falls, Hosted by Montague Township
- Next OAPSB Zone 2 meeting is scheduled for Thursday, April 19, 2018 at 7:00 p.m. Hawkesbury Town Hall and Friday April 20, 2018 at 10:00 a.m. La Cite Golf Course, Hawkesbury
- Annual OAPSB General Conference is scheduled for Wednesday May 23-26 Blue Mountain. Registration required

L. <u>ADJOURNMENT</u>

The Corporation of the Municipality of Mississippi Mills

COMMUNITY POLICING ADVISORY COMMITTEE MINUTES

A meeting of the Community Policing Advisory Committee for The Corporation of the Municipality of Mississippi Mills was held on **Tuesday, December 12, 2017 at 9:30 a.m.** in the Council Chambers, Municipal Offices.

Committee Members: Councillor Denzil Ferguson, Chairperson

Anne Mason, Vice Chairperson Councillor Jane Torrance

Neil MacLeod

Others: Inspector Derek Needham, Lanark County OPP Detachment (left

the meeting 10:50 a.m.)

Acting Staff Sergeant Dan Sills, Lanark County OPP Detachment

(left the meeting 10:50 a.m.)

Staff: Diane Smithson, Secretary

Carolynn Errett, Recording Secretary

Regrets: Mayor Shaun McLaughlin

Councillor Denzil Ferguson called the meeting to order at 9:31 a.m.

A. <u>APPROVAL OF AGENDA</u>

Moved by Anne Mason Seconded by Neil MacLeod THAT the agenda be accepted

CARRIED

B <u>DISCLOSURE OF PECUNIARY INTEREST</u>

Chairperson Councillor Ferguson requested that any member having a pecuniary interest declare it now or at the time of discussion. No pecuniary interest was disclosed by any member of the Committee at this time.

C. <u>APPROVAL OF MINUTES FROM PREVIOUS MEETING(S)</u>

Moved by Neil MacLeod

Seconded by Councillor Jane Torrance

THAT the minutes from the Mississippi Mills Community Policing Advisory Committee meeting held on September 5th, 2017 be approved with the following change under Section C – The removal of "Councillor" before Neil MacLeod's name.

CARRIED

D. <u>DELEGATIONS</u>

None

E. REPORTS

Inspector Derek Needham reviewed the following OPP reports with the members and addressed any questions that arose:

- Q3 Report
- Q3 Collision Report
- PSB Complaints 3rd Quarter
- PSB 3rd Quarter Calls for Service
- PSB 3rd Collisions

Inspector Needham noted that the 2017 Q3 statistics where overall positive with no major concerns. 'Domestic Violence' is up slightly from last year and is being monitored. 'Trouble with Youth' is down significantly, which seems to be a positive effect from the youth initiatives currently ongoing within Mississippi Mills.

An update was provided on the new unit that was added to the Lanark OPP Detachment earlier in the year. The new unit was created from a Provincial incentive to increase clearance rates on property crimes. The new unit has had great success and continues to grow within the Detachment. By the end of 2017, the OPP is hopeful to have a 20% clearance rate on property crime – a significant increase from previous years.

In the 22nd year running, the Angel Tree project has just wrapped up another successful year. Over 600 gifts were received and donated to families in need within the County.

R.I.D.E programs are in full swing now through the holiday season. Currently there has been an increase in the number of charges issued as compared to previous years. Rural areas seem to have the highest number; most likely due to limited access to inexpensive alternate transportation.

Councillor Jane Torrance inquired about the presence of OPP officers at construction sites. Concern was brought forward by Council about the appropriate use of officers' time and whether or not the Municipality pays directly for this type of service. Inspector Needham confirmed that this service is classified as a 'paid-duty', and when requested, the construction company (or whoever requests the service) pays directly for the officers' time.

Committee members inquired if the OPP knew of any cost increases that might be associated with the legalization of marijuana. Inspector Needham stated that it is too early to tell, and that OPP is still waiting to hear what the provincial legislation was going to look like and what regulations will be in place.

F. BUSINESS ARISING OUT OF MINUTES

- 1. Updated task chart No update
- 2. Discuss format and implementation for a CPAC Annual Report. Tay Valley PSB 2015/2016 Annual Report attached as a model to be considered

A special meeting will be set in January/early February to discuss the format and content of the Annual Report.

Councillor Jane Torrance inquired about what the Committee previously submitted towards the OPP Business Plan earlier in the year. It was requested that the information be recirculated to Committee members as a reminder of the priorities submitted.

G CORRESPONDENCE

CPAC01-12-17 Lanark County Situation Table Project

Dated September 2016 - September 2017

Re: Annual Report

CPAC02-12-17 OAPSB Zone 2 Meeting

Dated: September 22, 2017 **Re:** Meeting Minutes

CPAC03-12-17 Lanark County Association of Police Services Board Meeting

Dated: October 4th, 2017 **Re:** Meeting Minutes

CPAC04-12-17 M.M Bedard, Superintendent Commander, Municipal Policing Bureau

Dated September 27, 2017

Re: OPP Municipal Policing 2018 Annual Bill Statement

CPAC05-12-17 Marie-France Lalonde, Minister of Community Safety and Correctional

Services

Dated: October 5, 2017

Re: Regulations made under the Police Services Act to amend the

O.P.P billing model have been filed as O. Reg. 363/17

CPAC06-12-17 Eli El-Chantiry, Chair, OAPSB

Dated: November 2, 2017

Re: OAPSB Initial response to New Police Services Act

CPAC07-12-17 Ministry of Community Safety and Correctional Services

Dated: November 1, 2017

Re: Safer Ontario Act, 2017 - Overview

CPAC08-12-17 Ministry of Community Safety and Correctional Services

Dated: November 2, 2017

Re: News Release - Building Stronger, Safer Communities

CPAC09-12-17 Inspector Derek Needham, Detachment Commander, Lanark County

Detachment

Dated: November 3, 2017

Re: Revisions to Police Services Act

CPAC10-12-17 AMO Communications

Dated: November 2, 2017

Re: AMO Policy Update – New Policing Legislation Introduced at

Queen's Park

CPAC11-12-17 M.M Bedard, Superintendent Commander, Municipal Policing Bureau

Dated: November 14, 2017

Re: 2018 Municipal Policing Billing Overview

Correspondence items CPAC01-12-17 to CPAC11-12-17 were accepted as information.

H. OTHER/NEW BUSINESS

1. ATV By-Law Enforcement

According to Inspector Needham, no formal complaints were logged through the OPP.

Mayor Shaun McLaughlin was not in attendance to provide further details on the issue. However, Mayor McLaughlin had previously advised people that if they had a complaint regarding ATVs to file them directly with the OPP. At this time, the issue does not seem to be overly concerning to residents.

2. Traffic Concerns on Church Street

There was been lots of correspondence between the residents on Church Street and the Municipality regarding signage and traffic concerns. As previously requested, the OPP did install a speed spy on Church Street. Based on the data collected, excess speeds did not appear to be an issue.

The Roads and Public Works Director confirmed that the yield sign was not replaced due to the guidelines set forth in the Highway Traffic Act.

The committee acknowledges the residents' concerns regarding traffic on Church Street and will continue to monitor these concerns in 2018.

3. Process for removing vehicles during parades and special events

Neil MacLeod raised a concern regarding the removal of vehicles during parades and special events and relayed a recent incident that occurred in preparations for the Remembrance Day ceremony in Almonte. The members discussed the ability of staff or the OPP about having the ability to call a towing company to remove vehicles that pose a concern to public safety. As agreement on the wording of a motion could not be reached, it was suggested that this matter be deferred to the next meeting for further discussion.

Committee proceeded to Item 7 due to the time constraints for Inspector Needham and Acting Staff Sergeant Dan Sills.

4. Financial report year to date (January - October 31, 2017)

No concerns were expressed by the CAO regarding the financial report.

5. Approval to pay annual dues to the OAPSB (2018 -\$652.65) and the OAPSB Zone 2 (2018 - \$75)

Moved by Anne Mason Seconded by Councillor Jane Torrance THAT the Community Policing Advisory Committee approves payment of annual membership dues to the OAPSB (\$652.65) and OAPSB Zone 2 (\$75) for 2018.

CARRIED

6. Metro Crime Stoppers Awareness Ad - \$70.00 for January feature

No support was provided by the Committee to proceed with the ad.

7. Project Lifesaver and alternatives

Inspector Needham expressed concern regarding the technology used for Project Lifesaver and believes that there are better devices available at a lower cost i.e. a GPS safe tracker that connects to a family member's phone seems to be a more viable and affordable option. The Committee agreed to support GPS technology over the technology used by Project Lifesaver.

No financial support is required at this time. However, the Committee may decide to provide financial support in the future.

I. "IN CAMERA" SESSION

None. The minutes from the "In Camera" session held on August 6, 2013 and June 6, 2017 will be brought forward for approval at the next meeting where an "In Camera" session is held.

J. <u>MEETING ANNOUNCEMENTS</u>

- Next regular meeting of Community Policing Advisory Committee Tuesday, March 6th, 2018 at 9:30 a.m.
- Next Joint Lanark County PSB meeting Wednesday, December 13th, 2017 at 9:30
 a.m. Tay Valley Township
- Next OAPSB Zone 2 meeting is scheduled for Friday, April 20th, 2018 at 10:00 a.m.
 Hawkesbury

K. <u>ADJOURNMENT</u>

Moved by Neil MacLeod Seconded by Anne Mason THAT the meeting be adjourned at 11:13

CARRIED

Carolynn Errett, Recording Secretary

Q4 Stats

Updated : Saturday, January 20, 2018 - Current Period : 2018/01/20

[Custom Subset 3][All StatsCan Status][Custom Subset 2][All Coverage Types][All Offence Level][Custom Subset 1][All Municipalitie

Reported as values			306	50 - Mississippi M	ills		
	2017 Q 1	2017 Q 2	2017 Q 3	2017 Q 4	2017	2016	% Growth
1330 - Sexual Assault	1	1	3	3	8	6	33.33%
1430 - Assault-Level 1	6	8	3	4	21	29	-27.59%
3410 - Bail Violations -Master c	0	8	2	4	14	18	-22.22%
3520 - Breach of Probation	0	5	4	1	10	10	0.00%
4 - Drugs	0	3	1	1	5	9	-44.44%
8506 - Domestic Disturbance	21	24	24	18	87	78	11.54%
8870 - R.I.D.E. (RIDE)	9	2	11	32	54	33	63.64%
8892 - 911 call / 911 hang up	51	65	56	74	246	234	5.13%
2120 - Break & Enter	4	5	4	6	19	15	26.67%
2140 - Theft Under -master cod	20	22	13	14	69	51	<i>35.29%</i>
2142 - Theft FROM Motor Vehic	2	8	4	4	18	14	<i>28.57%</i>
2170 - Mischief - master code	14	42	23	14	93	75	24.00%
8523 - Noise Complaint -Master	7	12	12	9	40	35	14.29%
8888 - Family Dispute	20	22	11	16	69	39	76.92%
8521 - MVC (MOTOR VEHICLE	69	64	55	102	290	294	-1.36%
7 - Driving Offences	15	7	12	8	42	48	-12.50%
8501 - Alarm -Master code	17	23	38	23	101	106	-4.72%
8535 - Trouble with Youth	12	25	9	18	64	106	-39.62%
Custom Subset 1	268	346	285	351	1,250	1,200	4.17%

Q4 Stats with Clearance

Updated: Saturday, January 20, 2018 - Current Period: 2018/01/20

[Custom Subset 3][All StatsCan Status][Custom Subset 2][All Coverage Types][All Offence Level][Custom Subset 1][All Municipalities][All UCR/Local][A

MEASURES as values		2017.0.1	2017 Q 2		60 - Mississippi I		2016	0/ C#
1330 - Sexual Assault	Reported	2017 Q 1	2017 Q 2	2017 Q 3	2017 Q 4 3	2017	2016	% Growth 33.33%
	Actual	0	1	2	2	5	4	25.00%
	Unfounded	1	0	1	1	3	2	50.00%
	Cleared by Charge	0	0	1	2	3	1	200.00%
	Cleared Otherwise	0	0	0	0	0	1	-100.00%
	Total Cleared	0	0	1	2	3	2	50.00%
	Clearance Rate	/0	0.00%	50.00%	100.00%	60.00%	50.00%	20.00%
	Continuing	0	1	1	0	2	2	0.00%
	In RMS	1	1	3	3	8	6	33.33%
	MEASURES	NA	NA	NA .	NA .	NA 0.1	NA	NA.
1430 - Assault-Level 1	Reported Actual	6 5	8	3	4	21 19	29 25	-27.59% -24.00%
	Unfounded	1	0	0	1	2	4	-50.00%
	Cleared by Charge	2	4	3	3	12	14	-14.29%
	Cleared Otherwise	3	4	0	0	7	9	-22.22%
	Total Cleared	5	8	3	3	19	23	-17.39%
	Clearance Rate	100.00%	100.00%	100.00%	100.00%	100.00%	92.00%	8.70%
	Continuing	0	0	0	0	0	2	-100.00%
	In RMS	6	8	3	4	21	29	-27.59%
	MEASURES	NA	NA	NA	NA	NA	NA	NA.
3410 - Bail Violations -Master of		0	8	2	4	14	18	-22.22%
	Actual	0	6	2	2	10	15	-33.33%
	Unfounded	0	2	0	2	4	3	33.33%
	Cleared Othonyico	0	6	2	2	10	9	11.11%
	Cleared Otherwise Total Cleared	0	6	0	2	10	9	11 1100
	Clearance Rate	/0	100.00%	100.00%	100.00%	100.00%	60.00%	11.11% 66.67%
	Continuing	0	100.00%	100.00%	100.00%	100.00%	60.00%	-100.00%
	In RMS	0	8	2	4	14	18	-22.22%
	MEASURES	NA NA	NA.	NA.	NA.	NA.	NA NA	NA.
3520 - Breach of Probation	Reported	0	5	4	1	10	10	0.00%
	Actual	0	4	2	1	7	5	40.00%
	Unfounded	0	1	2	0	3	5	-40.00%
	Cleared by Charge	0	4	1	1	6	2	200.00%
	Cleared Otherwise	0	0	0	0	0	1	-100.00%
	Total Cleared	0	4	1	1	6	3	100.00%
	Clearance Rate	/0	100.00%	50.00%	100.00%	85.71%	60.00%	42.86%
	Continuing	0	0	1	0	1	2	-50.00%
	In RMS	0	5	4	1	10	10	0.00%
4 - Drugs	MEASURES Reported	NA 0	NA 3	NA	NA 1	NA 5	NA 9	-44.44%
4 - Drugs	Actual	0	3	0	1	4	9	-55.56%
	Unfounded	0	0	1	0	1	0	-55.50%
	Cleared by Charge	0	2	0	1	3	8	-62.50%
	Cleared Otherwise	0	1	0	0	1	0	/0
	Total Cleared	0	3	0	1	4	8	-50.00%
	Clearance Rate	/0	100.00%	/0	100.00%	100.00%	88.89%	12.50%
	Continuing	0	0	0	0	0	1	-100.00%
	In RMS	0	3	1	1	5	9	-44.44%
	MEASURES	NA	NA	NA	NA	NA	NA	NA
8506 - Domestic Disturbance	Reported	21	24	24	18	87	78	11.54%
	Actual	21	24	21	16	82	76	7.89%
	Unfounded	0	0	3	2	5	2	150.00%
	Cleared by Charge Cleared Otherwise	1	2	4	2	9	14	-35.71%
	Total Cleared	19 20	19 21	16 20	14 16	68 77	59 73	15.25% 5.48%
	Clearance Rate	95.24%	87.50%	95.24%	100.00%	93.90%	96.05%	-2.24%
	Continuing	33.2470	3	33.2470	0	53.50 %	30.03 /0	66.67%
	In RMS	21	24	24	18	87	78	11.54%
	MEASURES	NA	NA	NA	NA	NA	NA	NA.
8870 - R.I.D.E. (RIDE)	Reported	9	2	11	32	54	33	63.64%
	Actual	9	2	11	32	54	33	63.64%
	Unfounded	0	0	0	0	0	0	/0
	Cleared by Charge	0	0	0	4	4	0	/0
	Cleared Otherwise	9	2	11	28	50	33	51.52%
	Total Cleared	9	2	11	32	54	33	63.64%
	Clearance Rate	100.00%	100.00%	100.00%	100.00%	100.00%	100.00%	0.00%
	Continuing	0	0	0	0	0	0	/0
	In RMS	9 NA	2 NA	11 NA	32 NA	54 NA	33 NA	63.64%
	MEASURES	NA 51	NA 65	NA 56	NA 74	NA 246	NA 234	5.13%
8892 - 911 call / 911 hang up		- 51	65	56 56	74 74	246 246	234 234	5.13%
8892 - 911 call / 911 hang up	Reported Actual		Kr.				234	
8892 - 911 call / 911 hang up	Actual Unfounded	51	65 0	0			n	/1.
8892 - 911 call / 911 hang up	Actual Unfounded		65 0	0	0	0	0	
8892 - 911 call / 911 hang up	Actual	51 0	0		0	0		/0
8892 - 911 call / 911 hang up	Actual Unfounded Cleared by Charge	51 0 0	0	0	0	0	0	/C 8.10%
8892 - 911 call / 911 hang up	Actual Unfounded Cleared by Charge Cleared Otherwise	51 0 0 47	0 0 57	0 50	0 0 73	0 0 227	0 210	/C 8.10% 8.10%
8892 - 911 call / 911 hang up	Actual Unfounded Cleared by Charge Cleared Otherwise Total Cleared	51 0 0 47 47	0 0 57 57	0 50 50	0 0 73 73	0 0 227 227	0 210 210	/0 8.10% 8.10% 2.82%
8892 - 911 call / 911 hang up	Actual Unfounded Cleared by Charge Cleared Otherwise Total Cleared Clearance Rate	51 0 0 47 47 92.16%	0 0 57 57 87.69%	0 50 50 89.29%	0 0 73 73 98.65%	0 0 227 227 92.28%	0 210 210 89.74%	/U 8.10% 8.10% 2.82% -20.83%
	Actual Unfounded Cleared by Charge Cleared Otherwise Total Cleared Cleared Cleared Cleared Cleared Rete Continuing In RMS MEASURES	51 0 0 47 47 92.16% 4 51	0 0 57 57 87.69% 8 65	0 50 50 89.29% 6 56	0 0 73 73 98.65% 1 74	0 0 227 227 92.28% 19 246 NA	0 210 210 89.74% 24 234	/U 8.10% 8.10% 2.82% -20.83% 5.13%
8892 - 911 call / 911 hang up	Actual Unfounded Cleared by Charge Cleared Otherwise Total Cleared Clearence Rate Continuing In RMS MEASURES Reported	51 0 0 47 47 92.16% 4 51 NA	0 0 57 57 87.69% 8 65 NA	0 50 50 89.29% 6 56 NA	0 0 73 73 98.65% 1 74 NA	0 0 227 227 92.28% 19 246 NA	0 210 210 89.74% 24 234 NA	/U 8.10% 8.10% 2.82% -20.83% 5.13% NA 26.67%
	Actual Unfounded Cleared by Charge Cleared Otherwise Total Cleared Clearence Rate Continuing In RWS MEASURES Reported Actual	51 0 0 47 47 92.16% 4 51 NA	0 0 57 57 87.69% 8 65 NA 5	0 50 50 89.29% 6 56 NA 4	0 0 73 73 98.65% 1 74 NA 6	0 0 227 227 92.28% 19 246 NA 19	0 210 210 89.74% 24 234 NA 15	/(C 8.10% 8.10% 2.82% -20.83% 5.13% NA 26.67% 7.14%
	Actual Unfounded Cleared by Charge Cleared Otherwise Total Cleared Clearence Rate Continuing In RMS MEASURES Reported Actual Unfounded	51 0 0 47 47 92.16% 4 51 NA 4 2	0 0 57 57 87.69% 8 65 NA 5	0 50 50 89.29% 6 56 NA 4	0 0 73 73 98.65% 1 74 NA 6 5	0 0 227 227 92.28% 19 246 NA 19	0 210 210 89.74% 24 234 NA 15 14	/U 8.10% 8.10% 8.10% 2.82% -20.83% 5.13% NA 26.67% 7.14% 300.00%
	Actual Unfounded Cleared by Charge Cleared Otherwise Total Cleared Clearence Rate Continuing In RWS Reported Actual Unfounded Cleared by Charge	51 0 0 47 47 92.16% 4 51 NA 4 2 2	0 0 57 57 87.69% 8 65 NA 5 4	0 50 50 89.29% 6 56 NA 4 4	0 0 73 73 98.65% 1 74 NA 6 5	0 0 227 227 92.28% 19 246 NA 19 15	0 210 210 89.74% 24 234 NA 15 14	/C 8.10% 8.10% 8.10% 2.82% -20.83% 5.13% NA 26.67% 7.14% 300.00% 100.00%
	Actual Unfounded Cleared by Charge Cleared Otherwise Total Cleared Clearence Rate Continuing In RNS MEASURES Reported Actual Unfounded Cleared Unfounded Cleared Otherwise	51 0 0 47 47 92.16% 4 51 NA 4 2 2 0 0	0 0 57 57 87.69% 8 65 NA 5 4 1	0 50 50 89.29% 6 56 NA 4 0 0	0 0 73 73 98.65% 1 74 NA 6 5 1	0 0 227 227 92.28% 19 246 NA 19 15 4	0 210 210 89,74% 24 234 NA 15 14 1	/C 8.10% 8.10% 8.10% 2.82% -20.83% 5.13% NA 26.67% 7.14% 300.00% 0.00%
	Actual Urfounded Cleared by Charge Cleared Otherwise Total Cleared Clearence Rate Continuing In RMS MEASURES Reported Actual Urfounded Cleared by Charge Cleared by Charge Total Cleared Total Cleared Total Cleared Total Cleared	51 0 0 47 47 92.16% 4 51 NA 4 2 2 2 0 0	0 0 57 57 87.69% 8 65 NA 5 4 1 1 0	0 50 89.29% 6 56 NA 4 4 0 0	0 0 73 73 98.65% 1 74 NA 6 5 1 1 1	0 0 227 227 92.28% 19 246 NA 19 15 4 2	0 210 210 89.74% 24 234 NA 15 14 1 1	/0 /0 /0 /0 /0 /0 /0 /0 /0 /0 /0 /0 /0 /
	Actual Unfounded Cleared by Charge Cleared Otherwise Total Cleared Clearence Rate Continuing In RNS MEASURES Reported Actual Unfounded Cleared Unfounded Cleared Otherwise	51 0 0 47 47 92.16% 4 51 NA 4 2 2 0 0	0 0 57 57 87.69% 8 65 NA 5 4 1	0 50 50 89.29% 6 56 NA 4 0 0	0 0 73 73 98.65% 1 74 NA 6 5 1	0 0 227 227 92.28% 19 246 NA 19 15 4	0 210 210 89,74% 24 234 NA 15 14 1	8.10% 8.10% 8.10% 8.10% 2.82% -20.83% 5.13% NA 26.67% 7.14% 300.00% 100.00% 0.00%

	In RMS	4	5	4	6	19	15	26.67%
	MEASURES	NA	NA	NA	NA	NA	NA	NA.
2140 - Theft Under -master co	Reported	20	22	13	14	69	51	35.29%
	Actual	12	16	10	10	48		41.18%
	Unfounded	8	6	3	4	21	17	23.53%
	Cleared by Charge	0	2	2	2	6	4	50.00%
	Cleared Otherwise	3	2	0	1	6		50.00%
	Total Cleared	3	4	2	3	12	8	50.00%
	Clearance Rate	25.00%	25.00%	20.00%	30.00%	25.00%	23.53%	6.25%
	Continuing	9	12	8	7	36	26	38.46%
	In RMS	20	22	13	14	69	51	35.29%
	MEASURES	NA	NA	NA	NA	NA	NA	NA
2142 - Theft FROM Motor Vehi		2	8	4	4	18	14	28.57%
	Actual	2	8	4	4	18	13	38.46%
	Unfounded	0	0	0	0	0		-100.00%
	Cleared by Charge	0	1	0	1	2	0	/0
	Cleared Otherwise	0	0	0	0	0	5	-100.00%
	Total Cleared	0	1	0	1	2	5	-60.00%
	Clearance Rate	0.00%	12.50%	0.00%	25.00%	11.11%	38.46%	-71.11%
	Continuing	2	7	4	3	16	8	100.00%
	In RMS	2	8	4	4	18	14	28.57%
	MEASURES	NA	NA.	NA.	NA.	NA.	NA	NA
2170 - Mischief - master code	Reported	14	42	23	14	93	75	24.00%
	Actual	14	39	20	14	87	69	26.09%
	Unfounded	0	3	3	0	6		0.00%
	Cleared by Charge	1	7	2	3	13	8	62.50%
	Cleared Otherwise	2	3	1	2	8	6	33,33%
	Total Cleared	3	10	3	5	21	14	50.00%
	Clearance Rate	21.43%	25.64%	15.00%	35.71%	24.14%		18.97%
	Continuing	21.43%	23.04%	15.00%	33.7176	24.14%	20.29%	20.00%
	In RMS	11	42	23	14	93	75	24.00%
	MEASURES	NA	42 NA	NA	NA	NA	NA	24.00% NA
8523 - Noice Complaint Manta		NA 7	NA 12	NA 12	NA 9	- NA 40	NA 35	14.29%
8523 - Noise Complaint -Maste	Actual	7	12	12	7	37	35	14.29% 8.82%
	Unfounded	0	1	0	2	3	1	200.00%
	Cleared by Charge	0	0	0	0	0		12 500/
	Cleared Otherwise	6	11	12	7	36	32	12.50%
	Total Cleared	6	11	12	7	36	32	12.50%
	Clearance Rate	85.71%	100.00%	100.00%	100.00%	97.30%	94.12%	3.38%
	Continuing	1	0	0	0	1	2	-50.00%
	In RMS	7	12	12	9	40	35	14.29%
	MEASURES	NA	NA	NA	NA	NA	NA	NA
8888 - Family Dispute	Reported	20	22	11	16	69	39	76.92%
	Actual	20	22	11	15	68	38	78.95%
	Unfounded	0	0	0	1	1	1	0.00%
	Cleared by Charge	0	0	1	0	1	1	0.00%
	Cleared Otherwise	20	22	10	15	67	37	81.08%
	Total Cleared	20	22	11	15	68	38	78.95%
	Clearance Rate	100.00%	100.00%	100.00%	100.00%	100.00%	100.00%	0.00%
	Continuing	0	0	0	0	0	0	/0
	In RMS	20	22	11	16	69	39	76.92%
	MEASURES	NA	NA	NA	NA	NA	NA	NA
8521 - MVC (MOTOR VEHICLE		69	64	55	102	290	294	-1.36%
	Actual	68	63	55	99	285	290	-1.72%
	Unfounded	1	1	0	3	5	4	25.00%
	Cleared by Charge	4	7	9	10	30	33	-9.09%
	Cleared Otherwise	63	54	41	87	245	240	2.08%
	Total Cleared	67	61	50	97	275	273	0.73%
	Clearance Rate	98.53%	96.83%	90.91%	97.98%	96.49%	94.14%	2.50%
	Continuing	1	2	5	2	10	17	-41.18%
	In RMS	69	64	55	102	290	294	-1.36%
	MEASURES	NA	NA	NA	NA	NA	NA	NA.
7 - Driving Offences	Reported	15	7	12	8	42	48	-12.50%
	Actual	15	7	12	8	42	47	-10.64%
	Unfounded	0	0	0	0	0		-100.00%
	Cleared by Charge	15	7	11	8	41	47	-12.77%
	Cleared Otherwise	0	0	0	0	0	0	/0
	Total Cleared	15	7	11	8	41	47	-12.77%
	Clearance Rate	100.00%	100.00%	91.67%	100.00%	97.62%	100.00%	-2.38%
	Continuing	0	0	1	0	1	0	/0
	In RMS	15	7	12	8	42	48	-12.50%
	MEASURES	NA	NA	NA	NA	NA	NA	NA
8501 - Alarm -Master code	Reported	17	23	38	23	101	106	-4.72%
	Actual	17	21	38	23	99	106	-6.60%
	Unfounded	0	2	0	0	2		/0
	Cleared by Charge	0	0	0	0	0		/0
	Cleared Otherwise	17	20	36	21	94	103	-8.74%
	Total Cleared	17	20	36	21	94	103	-8.74%
	Clearance Rate	100.00%	95.24%	94.74%	91.30%	94.95%		-2.28%
	Continuing	0	1	2	2	5	3	66.67%
	In RMS	17	23	38	23	101	106	-4.72%
	MEASURES	NA	NA	NA	NA	NA	NA	NA.
8535 - Trouble with Youth	Reported	12	25	9	18	64	106	-39.62%
	Actual	12	23	9	17	61	102	-40.20%
	Unfounded	0	2	0	1	3	4	-25.00%
		0	2	0	1	3	0	/0
	Cleared by Charge			7	15	46	87	-47.13%
	Cleared by Charge Cleared Otherwise	8	16	/				
		8	16 18	7	16	49	87	-43.68%
	Cleared Otherwise					49 80.33%		
	Cleared Otherwise Total Cleared	8	18	7	16			-5.82%
	Cleared Otherwise Total Cleared Clearance Rate	8 66.67%	18 78.26%	7 77.78%	16 94.12%	80.33%	85.29%	-5.82% -20.00%
	Cleared Otherwise Total Cleared Clearance Rate Continuing	66.67% 4	18 78.26% 5	7 77.78% 2	16 94.12% 1	80.33% 12	85.29% 15	-43.68% -5.82% -20.00% -39.62%

Q4 Collision Register

				Q	4 Collision Register			
_	Date	Time	Roadway	Municipality	Cross Street	Collision Type	Primary Cusal Factor	Vehicle
С	3-Oct-17	20:20	COUNTY ROAD 29	MISSISSIPPI MILLS	OVR	Property Damage Only	Inattentive driver	Motor Vehicle
C	5-Oct-17 7-Oct-17	5:18 13:37	WABA COUNTY ROAD 29	MISSISSIPPI MILLS MISSISSIPPI MILLS	CAMPBELL	Property Damage Only Non-Fatal Injury	Animal - Wild or Domestic Failed to yield right of way	Motor Vehicle Motor Vehicle
С	7-Oct-17	9:43	OTTAWA	MISSISSIPPI MILLS	MARTIN	Property Damage Only	Inattentive driver	Motor Vehicle
С	18-Oct-17	8:30	RAMSAY CON 4A	MISSISSIPPI MILLS	QUARRY	Property Damage Only	Speed excessive	Motor Vehicle
С	21-Oct-17	4:33	BARR	MISSISSIPPI MILLS	WABA	Property Damage Only	Animal - Wild or Domestic	Motor Vehicle
С	20-Oct-17	20:10	COUNTY ROAD 29	MISSISSIPPI MILLS	GLEN ISLE	Property Damage Only	Animal - Wild or Domestic	Motor Vehicle
С	14-Oct-17	11:19	OTTAWA	MISSISSIPPI MILLS	FLORENCE	Property Damage Only	Following too closely	Motor Vehicle
С	26-Oct-17	18:39	APPLETON	MISSISSIPPI MILLS	OTTAWA	Property Damage Only	Animal - Wild or Domestic	Motor Vehicle
С	28-Oct-17	13:56	RAMSAY CON 7B	MISSISSIPPI MILLS	CAMELON	Property Damage Only	Lost control	Motor Vehicle
С	31-Oct-17	21:44	77	MISSISSIPPI MILLS	SCOTCH CORNERS	Property Damage Only	Animal - Wild or Domestic	Motor Vehicle
С	24-Oct-17	4:00	COUNTY ROAD 29	MISSISSIPPI MILLS	SNEDDEN	Property Damage Only	Animal - Wild or Domestic	Motor Vehicle
С	25-Oct-17	20:06	TATLOCK	MISSISSIPPI MILLS	WOLF GROVE	Property Damage Only	Animal - Wild or Domestic	Motor Vehicle
С	8-Nov-17	20:00	RAMSAY CON 8	MISSISSIPPI MILLS	BENNIES CORNERS	Property Damage Only	Animal - Wild or Domestic	Motor Vehicle
С	25-Oct-17	19:20	77	MISSISSIPPI MILLS	RAMSAY CON 4A	Property Damage Only	Animal - Wild or Domestic	Motor Vehicle
С	31-Oct-17	7:25	OTTAWA	MISSISSIPPI MILLS	GEORGE	Property Damage Only	Inattentive driver	Motor Vehicle
С	13-Nov-17	12:20	MONTGOMERY PARK	MISSISSIPPI MILLS	RAMSAY CON 5A	Property Damage Only	Driver fatigue	Motor Vehicle
С	16-Nov-17	5:30	77	MISSISSIPPI MILLS	RAMSAY CON 4A	Property Damage Only	Animal - Wild or Domestic	Motor Vehicle
С	16-Nov-17	13:58	MARTIN	MISSISSIPPI MILLS	QUEEN	Property Damage Only	Failed to yield right of way	Motor Vehicle
С	17-Nov-17	22:25	COUNTY ROAD 29	MISSISSIPPI MILLS	LUNNEY	Other	Animal - Wild or Domestic	Motor Vehicle
С	19-Nov-17	11:17	RAMSAY CON 8	MISSISSIPPI MILLS	EMERICH	Property Damage Only	Speed too fast for conditions	Motor Vehicle
С	19-Nov-17	13:08	COUNTY ROAD 29	MISSISSIPPI MILLS	BLAKENEY RD	Property Damage Only	Animal - Wild or Domestic	Motor Vehicle
С	19-Nov-17	11:40	COUNTY ROAD 29	MISSISSIPPI MILLS	RAE	Property Damage Only	Lost control	Motor Vehicle
C	22-Nov-17 20-Nov-17	5:50 13:25	COUNTY ROAD 29 SUGAR BUSH	MISSISSIPPI MILLS MISSISSIPPI MILLS	STRATHBURN KLONDIKE	Property Damage Only Non-Fatal Injury	Animal - Wild or Domestic Speed too fast for conditions	Motor Vehicle Motor Vehicle
С	20-Nov-17	14:15	APPLETON	MISSISSIPPI MILLS	MARCH	Property Damage Only	Speed too fast for conditions	Motor Vehicle
С	22-Nov-17	18:08	APPLETON	MISSISSIPPI MILLS	HAMILTON	Property Damage Only	Animal - Wild or Domestic	Motor Vehicle
С	25-Nov-17	14:23	COUNTY ROAD 29	MISSISSIPPI MILLS	ELIZABETH	Property Damage Only	Failed to yield right of way	Motor Vehicle
С	27-Nov-17	17:00	CLAYTON	MISSISSIPPI MILLS	RAMSAY CON 6D	Property Damage Only	Animal - Wild or Domestic	Motor Vehicle
С	18-Nov-17	17:40	77	MISSISSIPPI MILLS	RAMSAY CON 2A	Property Damage Only	Animal - Wild or Domestic	Motor Vehicle
С	27-Nov-17	18:00	COUNTY ROAD 29	MISSISSIPPI MILLS	DRUMMOND	Property Damage Only	Animal - Wild or Domestic	Motor Vehicle
С	25-Nov-17	10:40	INDUSTRIAL	MISSISSIPPI MILLS	HOUSTON	Property Damage Only	Inattentive driver	Motor Vehicle
С	29-Nov-17	7:00	CLAYTON	MISSISSIPPI MILLS	RAMSAY CON 8	Property Damage Only	Animal - Wild or Domestic	Motor Vehicle
С	17-Nov-17	11:30	RAMSAY CON 12	MISSISSIPPI MILLS	OLD ALMONTE	Non-Fatal Injury	Speed – excessive	Motor Vehicle
С	21-Nov-17	7:10	WABA	MISSISSIPPI MILLS	BARR	Property Damage Only	Animal - Wild or Domestic	Motor Vehicle
С	28-Nov-17	8:58	77	MISSISSIPPI MILLS	RAMSAY CON 5A	Property Damage Only	Improper turn	Motor Vehicle
С	5-Dec-17	17:38	COUNTY ROAD 29	MISSISSIPPI MILLS	OLD PERTH	Property Damage Only	Animal - Wild or Domestic	Motor Vehicle
С	5-Dec-17	17:40	77	MISSISSIPPI MILLS	TOWNLINE	Property Damage Only	Animal - Wild or Domestic	Motor Vehicle
С	30-Nov-17	6:30	RAMSAY CON 7A	MISSISSIPPI MILLS	DRUMMOND	Property Damage Only	Animal - Wild or Domestic	Motor Vehicle
С	30-Nov-17	11:30	MARCH	MISSISSIPPI MILLS	APPLETON	Property Damage Only	Failed to yield right of way	Motor Vehicle
С	1-Dec-17	18:30	WABA	MISSISSIPPI MILLS	RAMSAY CON 6A	Property Damage Only	Animal - Wild or Domestic	Motor Vehicle
С	5-Dec-17	17:15	77	MISSISSIPPI MILLS	TOWNLINE	Property Damage Only	Animal - Wild or Domestic	Motor Vehicle
С	10-Dec-17	17:20	RAMSAY CON 8	MISSISSIPPI MILLS	INDUSTRIAL AV	Property Damage Only	Animal - Wild or Domestic	Motor Vehicle
С	14-Dec-17	6:15	7.7	MISSISSIPPI MILLS	RAMSAY CON 2A	Property Damage Only	Animal - Wild or Domestic	Motor Vehicle Motor Vehicle
С	14-Dec-17	10:15	MARY	MISSISSIPPI MILLS	MAIN	Property Damage Only	Speed too fast for conditions	
С	9-Dec-17	21:40	HIGH	MISSISSIPPI MILLS	CHURCH	Property Damage Only	Lost control	Motor Vehicle
С	13-Dec-17	6:00	77	MISSISSIPPI MILLS	RAMSAY CON 2A	Property Damage Only Property Damage Only	Animal - Wild or Domestic	Motor Vehicle Motor Vehicle
С	20-Dec-17	18:08 21:48	COUNTY ROAD 29 TATLOCK	MISSISSIPPI MILLS MISSISSIPPI MILLS	CHRISTIAN MILLER	Property Damage Only Property Damage Only	Animal - Wild or Domestic Animal - Wild or Domestic	Motor Vehicle Motor Vehicle
С	20-Dec-17 22-Dec-17	12:09	77	MISSISSIPPI MILLS	RAMSAY CON 4A	Fatal Injury	Lost control	Motor Vehicle
С	22-Dec-17 22-Dec-17	19:02	7 7	MISSISSIPPI MILLS	TATLOCK	Non-Fatal Injury	Speed too fast for conditions	Motor Vehicle
C	22-Dec-17 23-Dec-17	6:47 7:49	COUNTY ROAD 29 WABA	MISSISSIPPI MILLS MISSISSIPPI MILLS	PICK 10TH CON PAKENHAM	Property Damage Only Non-Fatal Injury	Animal - Wild or Domestic Driver fatigue	Motor Vehicle Motor Vehicle
С	25-Dec-17	20:58	COUNTY ROAD 29	MISSISSIPPI MILLS	12TH CON NORTH PAKENHAM	Property Damage Only	Lost control	Motor Vehicle
С	25-Dec-17	5:30	COUNTY ROAD 29	MISSISSIPPI MILLS	CEDAR HILL	Property Damage Only	Speed too fast for conditions	Motor Vehicle
С	16-Dec-17	2:30	OTTAWA	MISSISSIPPI MILLS	OTTAWA	Property Damage Only	Other	Motor Vehicle
- 1	28-Dec-17	15:59	OTTAWA	MISSISSIPPI MILLS	MERCER	Property Damage Only	Inattentive driver	Motor Vehicle
C	30-Dec-17 26-Dec-17	11:42 12:45	BELLAMY WABA	MISSISSIPPI MILLS MISSISSIPPI MILLS	PENESHULA FIVE ARCHES	Property Damage Only Non-Fatal Injury	Speed too fast for conditions Speed too fast for conditions	Motor Vehicle Motor Vehicle
С	19-Nov-17	9:28	COUNTY ROAD 29	MISSISSIPPI MILLS	MCWATTY	Property Damage Only	Lost control	Motor Vehicle
U	10-1404-17	J. 2 0	COUNTY NOAD 29	MIGGIGGIFFI MILLO	MOWALLI	. roperty Damage Unity	LUST CUTITUI	INIOLOI VEITICIE

Police Services Board Report for Lanark 2017/Oct to 2017/Dec

Public Complaints						
Policy	0					
Service	0					
Conduct	0					

Date information collected from Professional Standards Bureau Commander Reports: 2018-01-22 **Data Source**

Ontario Provincial Police, Professional Standards Bureau Commander Reports

- Includes all public policy, service and conduct complaints submitted to the Office of the Independent Police Review Director (OIPRD)

Secondary Employment	
No Changes	

Daily Activity Reporting Patrol Hours							
Total Hours	2017/Oct to 2017/Dec						
Number of Cruiser Patrol Hours	3,157.00						
Number of Motorcycle Patrol Hours	0.00						
Number of Marine Patrol Hours	0.00						
Number of ATV Patrol Hours	9.00						
Number of Snowmobile Patrol Hours	0.00						
Number of Bicycle Patrol Hours	6.00						
Number of Foot Patrol Hours	143.75						
Number of School Patrol Hours	62.00						

Data source (Daily Activity Reporting System) date: 2018/01/20

Detachment: 3N - LANARK COUNTY

Location code(s): 3N00 - LANARK COUNTY, 3N01 - LANARK COUNTY (Lanark Highlands (MI)), 3N02 - LANARK COUNTY (Mississippi Mills (MI)), 3N03 - LANARK COUNTY (Montague (MI)), 3N04 - LANARK COUNTY (Drummond-North Elmsley (MI)), 3N05 - LANARK COUNTY (Tay Valley Township (MI)), 3N06 - LANARK COUNTY (Beckwith (MI)), 3N07 - LANARK COUNTY (Perth (MI)), 3N20 - SHARBOT LAKE, 3N30 - CARLTON PLACE, 3N31 - CARLETON PLACE (Carleton Place (MI))

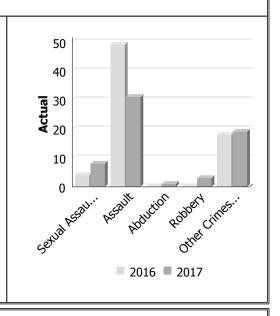
Report Generated by: Needham, Derek Report Generated on: Jan 22, 2018 4:12:12 PM PP-CSC-Operational Planning-4300

Police Services Board Report for Lanark

Records Management System October to December - 2017

Violent Crime										
Actual	October to December			Year to Date - December						
	2016	2017	% Change	2016	2017	% Change				
Murder	0	0		2	0	-100.0%				
Other Offences Causing Death	0	0		0	0					
Attempted Murder	0	0	-	1	1	0.0%				
Sexual Assault	4	8	100.0%	27	34	25.9%				
Assault	49	31	-36.7%	161	145	-9.9%				
Abduction	0	1	-	0	3	-				
Robbery	0	3		2	4	100.0%				
Other Crimes Against a	18	19	5.6%	90	102	13.3%				

71



Property Crime

Person

Total

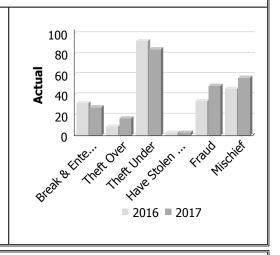
Actual	October to December			Year to Date - December			
	2016 2017 % 2 Change		2016	2017	% Change		
Arson	0	0	1	4	1	-75.0%	
Break & Enter	32	28	-12.5%	135	131	-3.0%	
Theft Over	9	17	88.9%	47	56	19.1%	
Theft Under	93	85	-8.6%	409	413	1.0%	
Have Stolen Goods	3	3	0.0%	11	10	-9.1%	
Fraud	34	49	44.1%	191	186	-2.6%	
Mischief	46	57	23.9%	290	301	3.8%	
Total	217 239 10.1%		1,087	1,098	1.0%		

62 -12.7%

283

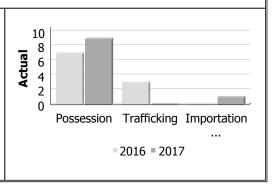
289

2.1%



Drug Crime

Actual	October to December				ear to I Decem	
	2016	2017	% Change	2016	2017	% Change
Possession	7	9	28.6%	44	39	-11.4%
Trafficking	3	0	-100.0%	17	5	-70.6%
Importation and Production	0 1		6	3	-50.0%	
Total	10	10	0.0%	67	47	-29.9%



Detachment: 3N - LANARK COUNTY

Location code(s): 3N00 - LANARK COUNTY, 3N06 - LANARK COUNTY (Beckwith (MI)) (Inactive), 3N30 - CARLETON PLACE

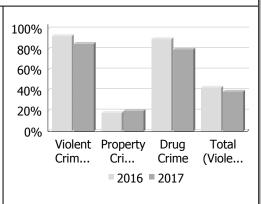
Data source date: 2018/01/20

Report Generated by: Needham, Derek **Report Generated on:** Jan 22, 2018 4:19:23 PM PP-CSC-Operational Planning-4300


Police Services Board Report for Lanark

Records Management System October to December - 2017

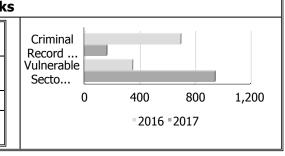
Clearance Rate							
Clearance Rate	Octo	ber to De	cember	Year to Date - December			
	2016	2017	Difference	2016	2017	Difference	
Violent Crime	93.0%	85.5%	-7.5%	88.3%	85.1%	-3.2%	
Property Crime	18.0%	20.1%	2.1%	20.8%	18.8%	-2.0%	
Drug Crime	90.0%	80.0%	-10.0%	86.6%	89.4%	2.8%	
Total (Violent, Property & Drug)	42.7%	38.8%	-3.9%	41.0%	38.2%	-2.9%	



Unfounded												
Unfounded	October to December				ear to [Decem							
	2016	2016 2017 % Change			2017	% Change						
Total (Violent, Property & Drug)	103	67	-35.0%	557	389	-30.2%						



L	Criminal Record and Vulnerable Sector Screening Check						
	Actual	October to December			ate - oer		
		2016	2017	% Change	2016	2017	% Change
	Criminal Record Checks	697	162	-76.8%	2,838	867	-69.5%
	Vulnerable Sector Screening Checks	348	945	171.6%	1,195	3,452	188.9%



Data contained within this report is dynamic in nature and numbers will change over time as the Ontario Provincial Police continue to investigate and solve crime.

Data Utilized

- Major Crimes
- Niche RMS All Offence Level Business Intelligence Cube

Detachment: 3N - LANARK COUNTY

Location code(s): 3N00 - LANARK COUNTY, 3N06 - LANARK COUNTY (Beckwith (MI)) (Inactive), 3N30 - CARLETON PLACE

Data source date:2018/01/20

Report Generated by:
Needham, Derek

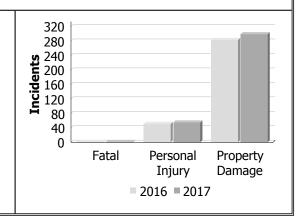
Report Generated on: Jan 22, 2018 4:19:23 PM PP-CSC-Operational Planning-4300

Police Services Board Report for Lanark

Collision Reporting System September to December - 2017

Motor Vehicle Collisions by Type

Incidents	September to December			Y	Date - nber	
	2016	2017	% Change	2016	2017	% Change
Fatal	1	1	0.0%	4	4	0.0%
Personal Injury	51	55	7.8%	141	142	0.7%
Property Damage	283	299	5.7%	756	752	-0.5%
Total	335	355	6.0%	901	898	-0.3%



0

0

0

0

--

Fatalities in Detachment Area

Incidents			Se	ptembe	to Decem	ber Year to Date			- December
			2016	201	7 % Ch	nange	2016	2017	% Change
Motor Vehicle Collision	Fatal Incide	ents		1	1	0.0%	4	4	0.0%
	Alcohol Rela	ated		0	0		1	1	0.0%
Off-Road Vehicle Fatal Incidents			0	0		0	0		
	Alcohol Rela	ated		0	0		0	0	
Motorized Snow Vehicle	Fatal Incide	ents		0	0		0	0	
	Alcohol Rela	ated		0	0		0	0	
Persons Killed		Sej	otember to	Decem	per	Y	Year to Date - December		ecember
	2016		2017	% (hange	2016	20	17	% Change
Motor Vehicle Collision		1	1		0.0%		4	4	0.0%

0

0

0

0

Detachment: 3N - LANARK COUNTY

Location code(s): 3N00-LANARK COUNTY, 3N01-LANARK COUNTY (Lanark Highlands (MI)), 3N02-LANARK COUNTY (Mississippi Mills (MI)), 3N03-LANARK COUNTY (Montague (MI)), 3N04-LANARK COUNTY (Drummond-North Elmsley (MI)), 3N05-LANARK COUNTY (Tay Valley Township (MI)), 3N06-LANARK COUNTY (Beckwith) (MI)), 3N07-LANARK COUNTY (Perth (MI)), 3N10-ALMONTE (MS), 3N20-SHARBOT LAKE, 3N30-CARLTON PLACE, 3N31-CARLETON PLACE (Carleton Place (MI))

Data source date: 2018/01/21

Off-Road Vehicle

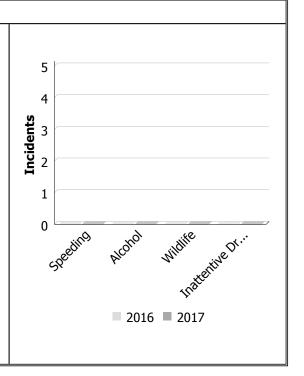
Motorized Snow Vehicle

Report Generated by: Needham, Derek

Report Generated on: Jan 22, 2018 4:15:07 PM PP-CSC-Operational Planning-4300

Police Services Board Report for Lanark Collision Reporting System September to December - 2017

Primary Causal Fac	tors i	n Fat	al Moto	r Veh	icle (Collisions
Incidents	September to December			Year t	o Date nber	-
	2016	2017	% Change	2016	2017	% Change
Speeding as a contributing factor	0	0	0	1	0	-100.00%
Where alcohol is involved	0	0	0	0	1	0
Wildlife as a contributing factor	0	0	0	0	0	0
Inattentive driver as a contributing factor	0	0	0	0	1	0
Persons Killed	September to December		Year to Date - December			
	2016	2017	% Change	2016	2017	% Change
Seatbelt as a contributing factor	0	0	0	1	2	100.00%



Data Utilized

- SQL online application reporting system OPP CRS 2.3.09
- Collision Reporting System Business Intelligence Cube

Detachment: 3N - LANARK COUNTY

Location code(s): 3N00-LANARK COUNTY, 3N01-LANARK COUNTY (Lanark Highlands (MI)), 3N02-LANARK COUNTY (Mississippi Mills (MI)), 3N03-LANARK COUNTY (Montague (MI)), 3N04-LANARK COUNTY (Drummond-North Elmsley (MI)), 3N05-LANARK COUNTY (Tay Valley Township (MI)), 3N06-LANARK COUNTY (Beckwith) (MI)), 3N07-LANARK COUNTY (Perth (MI)), 3N10-ALMONTE (MS), 3N20-SHARBOT LAKE, 3N30-CARLTON PLACE, 3N31-CARLETON PLACE (Carleton Place (MI))

Data source date:

2018/01/21

Report Generated by: Needham, Derek Report Generated on: Jan 22, 2018 4:15:07 PM PP-CSC-Operational Planning-4300

	COMMUNITY POLICING ADVISORY COMMITTEE TASK LIST								
#	TASK	ASSIGNED TO	DATE ASSIGNED	STATUS/COMPLETION DATE					
1	Publish goals and results statistics from Inspector Needham's reports in local papers. The Committee to issue an Annual Report providing Council and the community a better understanding of the yearly stats of various offences and activities of the OPP. A copy of Perth's Annual Report to be provided by Inspector Needham	OPP & CPAC	5-Jun-17	Ongoing - regular weekly updates are now provided by the OPP					
2									

LANARK COUNTY ASSOCIATION OF POLICE SERVICES BOARD REGULAR MEETING Minutes

Date: Wednesday, December 13th, 2017 **Time:** 9:30 a.m.

Location: Tay Valley Township

Municipal Office – Council Chambers

217 Harper Road Perth, ON K7H 3C6

1. CALL TO ORDER, INTRODUCTIONS AND HOUSEKEEPING MATTERS

The Chair called the meeting to order at 9:30 a.m.

The Chair welcomed members.

Attendance Sheet - attached, page 5.

2. ADOPTION OF AGENDA

Item 4.2 was deferred to a future meeting as the presenter was unable to attend.

The agenda was approved as amended.

3. ADOPTION OF MINUTES

The minutes of the October 4th, 2017 meeting held in the Township of Lanark Highlands were approved as presented.

4. PRESENTATIONS

4.1 Lanark County Situation Table.

Stephanie Gray, Lanark County Situation Table Coordinator.

S. Gray gave a PowerPoint presentation – attached, page 7.

The Board recessed at 10:46 a.m.

The Board returned to session at 10:55 a.m.

4.2 **Domestic Violence – Causes and Symptoms –** *deferred to a future meeting.*

Erin Lee, Lanark County Interval House, Executive Director.

5. BUSINESS ARISING FROM MINUTES

5.1 Project Lifesaver - Geo-Tracking Technology and Alzheimer's Patients.

The Board agreed with the principle of the program and recommended that a service club be approached by the Alzheimer Society for funding of their initiative. The Board, through the Chair, will personally thank the Alzheimer's Society for their presentation.

The Board also recognized that there were other options available as well, such as Safe-Tracks, which the costs are borne by the individual and/or family.

It was requested that the OPP, in one of their articles to the public, speak about this topic and list the tools that are available. This is a message that the Boards could also promote.

6. NEW BUSINESS:

6.1 **2018 Chair and Recording Secretary.**

The Chair indicated that Tay Valley has served for the last two years and it is time to step down and allow another municipality to take the lead.

Bill Dobson and Neil Macleod nominated Jane Torrence for Chair for 2018. Jane Torrence declined.

Maureen Towaij and Jane Torrence nominated Neil Macleod for Chair. Neil Macloed accepted.

There were no further nominations for Chair. Neil Macleod was acclaimed.

The Board congratulated N. Macleod. The Board also thanked Neil Fennell and Amanda Mabo and Janie Laidlaw for fulfilling the role of Chair and Secretary for the last two years.

6.2 **Detachment Commander Update.**

- festive RIDE program is underway
- applying for a couple of grants; partnership with Open Doors for the development of a Child Advocacy Centre; Proceeds of Crime Grant, to bring a Registered Mental Health Nurse into the Detachment

6.3 Roundtable PSB Updates:

Town of Perth

 last night Town Council has their report card night the PSB gave a report for the year; they undertook activities such as the bike rodeo, indirectly involved in a business breakfast through the BIA, held a human trafficking seminar, looking at supporting a new Halloween adventure for next year

Township of Montague.

No report.

Town of Mississippi Mills

 looking at putting together a written annual report to Council; so far basing it on Tay Valley's

Town of Carleton Place

new Provincial Appointee named; Jill Bennett, a retired educator

Tay Valley Township

No report.

Township of Lanark Highlands

- 2018 sports day with local schools has been set
- Tom Bird's provincial appointment has been extended

Township of Beckwith

No report.

7. MEETING SCHEDULE:

7.1 2018 Meeting Schedule

April 4 – Montague June 27 – Perth October 3 – Beckwith January - Mississippi Mills

8. ADJOURNMENT

The meeting adjourned at 11:45 p.m.

ATTENDANCE

Lanark County Joint Police Services Board Meeting Wednesday, December 13th, 2017 Lanark Civitan Hall

Name	Board	Email
NEIL TENNELL	TayUnley	Confern 2010 C Gmail. Com
ERIC HALPIN	PerTH.	ehalpin @ ripret. com maireentonaij Dstorm.ca
Maerican Toway	Tay Valley	maireentowaij Dstorm.ca
BRIAN CAMPBELL	Tay Valley	7
Bin Riggson Wassen McMeekin	mon fague	pototson a ripor lanarkbill gmail.c.
Wasten McMeekin	Lanosk Highlands	Warrenmempekin & gmail. Com
JOM BIRD	LOWARK 4/16 HLANS	third a storm. cq.
HARRY BAKER	BECKW17H	Alabak a xplornet. com
Linda Guetta	Beckwith	I quetta c storm. ca
LES KEYNOLDE	er er	LREYNOLDS @ CAKLETONPLACE. CA
Jin GRAFF	PERTIN	JIM GRAFF @ PROTH. CR.
stephane Gray	LEST	Lanark CST Dgmail. com
NEIL MACLEOD	MISSISSIPPI MICLS	MEIL-MACLED & ROGERS. COM.
Jane Torrance	MISSissippi Mills	itorrance @ mississippimill.ca
	.,	

PRESENTATIONS

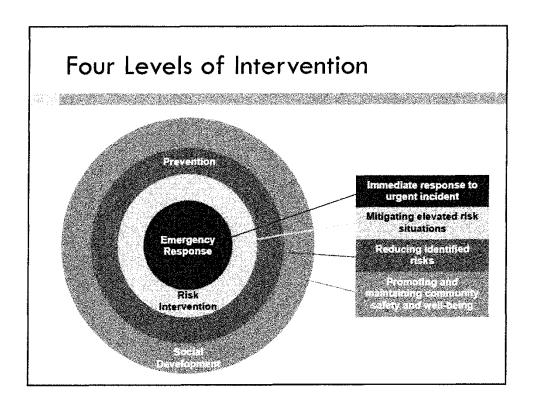
LANARK COUNTY SITUATION TABLE PROJECT Lanark County Association of PSBs Dec. 13, 2017 Overview ☐ Background/Project Overview □ 2016-2017 Annual Report Data □ Measuring Success □ Funding □ CSWB Plan and Safer Ontario Act □ Questions

Background

- Project Purpose: Bring multiple human-service sectors together to collectively identify systemic issues and risk factors prevalent locally and provide a network of support for vulnerable populations in our community in order to prevent crisis situations.
 - Situation Table with agencies collaborating to identify and intervene in situations of acutely elevated risk
 - Development of a community plan for safety and well-being that will aim to identify local prevalent risks and develop strategies to mitigate them

Project Overview

- □ Engagement with agencies began late 2014/early 2015
- □ Project officially started September 2015
- □ First Situation Table held Dec. 9, 2015
- □ Meeting twice per month and ad hoc if needed
- Admin support provided by the stand-alone coordinator position through Perth PSB
- Coordinator also leading community safety planning process



What is a Situation Table?

 Brings front-line agencies together to identify situations of acutely elevated risk and intervene with appropriate support

- ☐ Front-line, acute-care agencies that are human-service providers with a mandate to provide case management (e.g. counselling, support for basic needs, victim services, health care, probation, housing)
- Process based on Information Privacy Commission guidelines
- $\hfill\Box$ Four-filter process and threshold of Acutely Elevated Risk

LCST Agencies Leeds, Grenville, Lanark District ☐ Adult Probation and Parole Health Unit Catholic District School Board of Ministry of Children and Youth Eastern Ontario Services (Probation) Change Health Care Ontario Disability Support Program Cornerstone Landing Youth Services Open Doors for Lanark Children ☐ Family and Children's Services of and Youth Lanark, Leeds and Grenville OPP - Lanark County ☐ Home and Community Care-South Perth and Smiths Falls District East Lanark/Rideau-Tay Health Hospital Links RNJ Youth Services ☐ Lanark County Interval House ☐ Smiths Falls Police Service ☐ Lanark County Mental Health ☐ Thrive □ Lanark County Paramedic Services ☐ Transitional Aged Youth Program ☐ Lanark County Social Services ☐ Upper Canada District School □ Lanark County Victim Services

Board

☐ North Lanark Health Links (new)

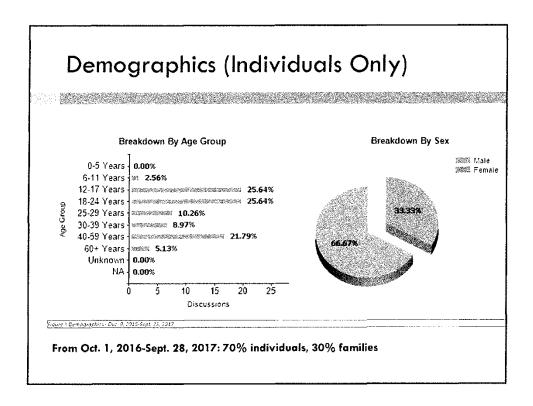
From Annual Report (up to Sept. 28, 2017)

□ 124 referrals since inception

□ Lanark, Leeds, Grenville

Addiction and Mental Health

- Using Risk-Tracking Database to track statistics in a de-identified format for referrals, which helps to identify prevalent local risks, vulnerable populations and systemic gaps
- $\hfill\square$ About 65 per cent of the referrals come from police
- Mental health, addictions and criminal involvement are highest risk factors
- □ From inception to Sept. 30, 2017, 83 (67%) concluded with overall risk lowered. A total of 25 were rejected.

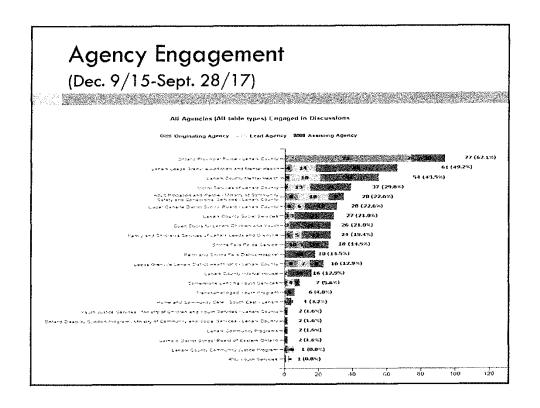


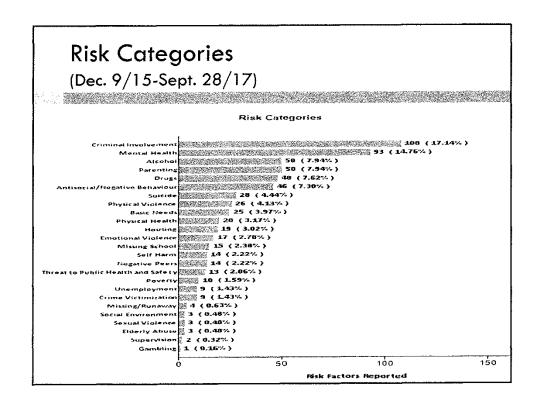
Situation Conclusions

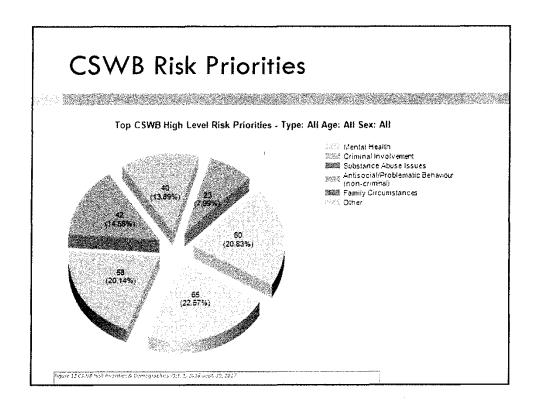
(Oct. 1/16-Sept. 28/17)

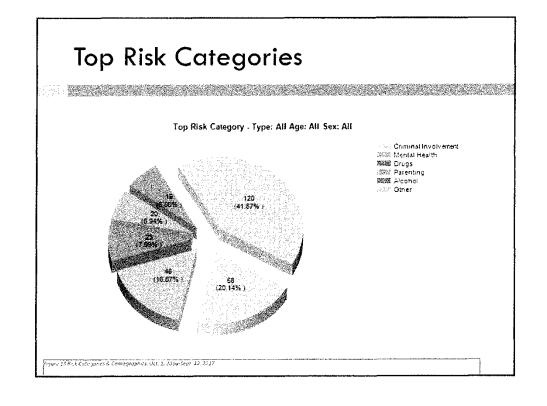
Second and Controls	44	68.75%
Opene	10	15.63%
Shint (we red series in that it	7	10.94%
SULARI (or get expréses de pela .	3	4.69%
6.5	64	100.00%

Concusion Recipion - Telephone	A disension	Percentage
Shorten and detined to be an activated as a second of the	. 4	40.00%
Stready connected to epineteriate perional objects with selections magazine rule.	2	20.00%
Already connected to appropriate enrices with potential to mitigate the first	2	20.00%
Original of the confliction state of contons of a Molecular State	2	20.00%
	10	100.00%









Notes from Reporting Period

- Mental health and criminal involvement were top risks. For females mental health was top; for males, criminal involvement
- ☐ More than half of all referrals were young people between 12 and 24
- □ Age and sex comparisons for risk factors track over longer term

Measuring Success

- □ Lanark County OPP tracking pre- and post-referrals; showing reduction in CFS
- ☐ From inception to the end of September 2017, OPP made 72 referrals, with 55 proceeding to the intervention stage.
- CFS between Dec. 9, 2015 and Aug. 9, 2017 dropped from 2,692 to 963
- Detailed analysis of first five referrals showed reduction of 174 officer hours for those individuals in 14 months following the referral (381 to 207)
- Pre-referral accused, apprehended, arrested or charged 44 times;
 post-referral 16 (63.6% reduction)
- ☐ Post-referral contact shows some shift to "complainant" category

Measuring Success

□ Although it is difficult to measure something that does not occur, i.e. a 9-1-1 call averted, reduced calls for service for individuals who are connected to more appropriate services, such as mental health and addictions, will result in savings in police costs and will increase efficiencies for first responders.

Measuring Success

I wanted to let you know the positive impact that the recent Situation Table had on one of our students. The quick response of the team has led to the student returning to his school co-op placement. The partners involved are also working on connecting him with more appropriate living arrangements. When I met with him last week, with the community partner and classroom teacher, you could tell that he felt supported and will do his best to graduate from school this year. No one gave up on him. I can't thank you and the members of the Situation Table enough for supporting this student and the dedication to the follow-up steps required to change the trajectory of this young man.

Funding

- □ Proceeds of Crime Grant
- □ Policing Effectiveness and Modernization Grant
- Municipal and in-kind contributions

LCST Community Safety Planning:

Progress

- Steering Committee established with charter and terms of reference (late 2016)
- Plan outlined and consultations took place (2016 & 2017)
- □ First draft provided to steering committee following research and consultations; includes identification of community assets and building on existing work
- Second draft under review will be setting up implementation teams and measurable outcomes

LCST Community Safety Planning: Coordinator and Advisory Committee

SECTOR	encardization :	ASPRESENTATIVE
Austrice .	Lanark County OPP	Insp. Derek Needham
	Smiths Falls Police Service	D/Ch. Rick Labelle
	Probation and Parole	Vacancy - to be confirmed
Community Organizations	United Way	Fraser Scantlebury
	Youth Centres	Jeff Kohi
Health Core	Health Unit	Claire Farella
	Lanark County Mental Health	Diana McDonnell
	LLG Addictions and Mental Health	Shawn Souder
	Rideau-Tay Health Links	Maureen Malntyre
The state of the s		
	Lanark County Social Services	Julie Golding
		*
	Lanark County Victim Services	Sanya Jadain
	Lanark County Interval House	Erin Lee
Belication	UCDSB	Rob Currier
COMPLETE LANGUAGE CONTRACTOR	Indigenous	Larry McDermott

LCST Community Safety Planning:

Consultations

Consultations included:

- > Survey of agencies, police, PSBs, municipalities
- > LCST Table stats on risk factors/study flags
- General feedback from agency reps at LCST
- ightharpoonup Information gathered through committees
- Discussion at Steering Committee meetings
- > One-on-one interviews, focus groups
- Research

11 Priority Areas Identified

- > Mental Health
- > Domestic Violence
- > Addictions
- > Youth and Families

> Poverty

> Seniors

> Housing

- > Justice
- > Transportation
- > Culture & Diversity
- > Health & Well-being

Planning

- □ Opportunity to select strategies in each of the four levels of the model:
- Social Development (e.g. identify root causes; mental illness – resiliency activities, positive parenting courses, additional social networks)
- Prevention (e.g. mental health assessment/ screening by general practitioners)
- Risk intervention (e.g. situation table/ interventions/monitoring)
- Emergency response (e.g. mental health worker in detachment)

Safer Ontario Act

- Part XIII (Community Safety and Well-Being Plans):
 Municipal councils are required to prepare and adopt a community safety and well-being plan
- Plans must identify risk factors to the community and identify strategies to reduce prioritized risk factors, in addition to other requirements.
- Municipal councils that have adopted such a plan must monitor, evaluate and report on the effect it is having

Safer Ontario Act

- Municipalities must adopt a CSWB plan (individually or jointly) within two years "of the day on which this section began applying to the municipality"
- Shall establish an advisory committee (physical or mental health, education, community or social services, community or custodial services to children or youth, municipal councillor, PSB or police services, others

Safer Ontario Act

- □ Advisory committee members agreement of participating councils
- Must be consultation between councils and committee; consultation with public
- ☐ Plan must consider crime, victimization, addiction, drug overdoes, suicide and other risk factors; stats and info from consultations

Safer Ontario Act

- □ Plan must identify risk factors, including systemic discrimination and other social factors that contribute to crime, victimization, addiction, drug overdose, suicide and other factors
- □ Identify priority risk factors to reduce
- Identify strategies (e.g. new services, changing existing services, improving integration of existing services or coordinating in a different way)

Safer Ontario Act

- Plan must set measurable outcomes for the strategies
- $\hfill\square$ Plan must be published when adopted by councils
- Municipalities must take actions the plan requires it to take and encourage and assist other entities to take actions
- ☐ Municipality must monitor, evaluate and report on effect of plan to reduce prioritized risk factors
- ☐ Plan shall be reviewed and revised as needed within a prescribed period (e.g. council cycle)

MCSCS: CSWB Framework & Toolkit

- MCSCS worked with multi-sectoral government partners and local community and policing stakeholders to develop approach to CSWB
- □ Consultations 2013-2016
- Common goal for Ontarians is to get the services they need, when they need them, in an effective and efficient way
- □ Focus on social development, prevention, short-term mitigation of AER
- Local government leadership, multi-sectoral collaboration, community responses

Framework

- ☐ Framework designed to help municipalities and stakeholders with CSWB process
- > Outlines social development, prevention, risk intervention and emergency response
- > Critical success factors (e.g. build on strengths, collaborate, provide evidence)
- > Good practice (commitments, risk focus, action)

Toolkit

- ☐ Participants, roles and responsibilities (champions, coordinator, advisory body, implementation teams)
- □ Terms of reference and charter
- □ Asset mapping
- □ Engagement
- □ Analyzing Community Risks
- □ Performance Measurement

Next Steps

- □ Continued work on CSWB Plan
- ☐ Consultation with municipal councils (more info re: Act)
- □ Seek community endorsement of plan municipalities, PSBs, agencies

Questions?

Stephanie Gray
Lanark County Situation Table Coordinator
LanarkCST@gmail.com
613-812-3778

Ministry of Community Safety and Correctional Services

Office of the Minister

25 Grosvenor Street 18th Floor Toronto ON M7A 1Y6 Tel: 416-325-0408 Fax: 416-325-6067

Ministère de la Sécurité communautaire et des Services correctionnels

Bureau de la ministre

25, rue Grosvenor 18° étage

Toronto ON M7A 1Y6 Tél.: 416-325-0408 Téléc.: 416-325-6067



MC-2017-2581 By e-mail

DEC 2 2 2017

Mr. Neil Fennell
Chair, Zone 2
Ontario Association of Police Services Boards
3131 Old Perth Road
RR 2
PO Box 400
Almonte ON K0A 1A0
clerk@tayvalleytwp.ca

Dear Mr. Fennell:

Thank you for your letter regarding opportunities for provincial funding in support of local Situation Tables. I apologize for the delay in responding.

As you may know, on November 2, 2017, the province introduced Bill 175: *Safer Ontario Act*, 2017, a comprehensive public safety legislative package that, if passed, would represent the largest policing transformation in a generation. Our government is working to build safer, stronger communities across the province by modernizing the current policing framework to make it community-focused, accountable, sustainable, and culturally responsive.

The Safer Ontario Act would transition the province to a new and holistic approach to community safety and well-being planning. This approach has municipalities leading the development and implementation of mandatory local Community Safety and Well-Being Plans that address local needs and issues.

Community safety and well-being planning has a wide-range of positive impacts for local agencies, organizations and front-line service providers, as well as the broader community, including the general public. Moreover, municipalities who undertake planning will reduce the financial burden of crime through cost-effective approaches with significant return on investments.

To learn more about community safety and well-being planning, please refer to the *Community Safety and Well-Being Planning: A Shared Commitment in Ontario* booklet, which is available on the Ministry website at:

http://www.mcscs.jus.gov.on.ca/english/Publications/MCSCSSSOPlanningFramework.html. The booklet contains practical guidance on how to develop a plan, including a sample community safety and well-being plan. It is intended to act as a resource to assist municipalities, First Nation communities and their partners as they engage is this type of collaborative, multi-sector planning.

In relation to your specific concerns about Situation Tables, the Ministry of Community Safety and Correctional Services offers a number of different funding opportunities in support of crime prevention, community safety and well-being initiatives.

For example, the Safer and Vital Communities (SVC) Grant provides one-time funding to non-profit, community organizations as well as First Nations Chiefs and Band Councils to implement local community safety and well-being projects. The focus of the SVC Grant is always on community safety and well-being, but the specific theme may vary from time to time, depending on the ministry's priorities. Applicants are required to partner with their local police service as well as organizations from different sectors. The SVC Grant is typically a two-year program with a maximum funding allocation of \$35,000 per year. Please be advised that the SVC Grant will not cover expenses related to an organization's on-going operational costs. It is intended to support the development and/or implementation of new projects.

Further, the ministry also offers other grants, such as the Proceeds of Crime (POC) — Front-Line Policing (FLP) Grant, which reinvests assets seized by provincial and federal governments during criminal prosecutions, to support front-line policing efforts related to crime prevention and community safety and well-being initiatives. The POC-FLP Grant is available to municipal and First Nations police services, as well as the Ontario Provincial Police, in partnership with organizations from other sectors. Similar to the SVC Grant, the theme for the POC-FLP Grant may be different from year to year. The maximum funding allocation for this grant is \$100,000 (unless partnering with another police service).

For your reference, Ministry staff are currently accepting applications for some grant programs, including the SVC Grant. Please note that application is due by January 22, 2018, for the SVC Grant. For more information about the SVC Grant, please contact Ms. Fionne Yip by e-mail at: Fionne.Yip@ontario.ca, or call her at 416-314-0206. For information about other grants, please contact Mr. Ramanan Thanabalasingam by e-mail at Ramanan.Thanabalasingam@ontario.ca, or call him at 416-314-0158.

Mr. Neil Fennell Page 3

You may also be interested to know that funding programs are offered by the federal government's Public Safety section. For more information on its programs and eligibility, please visit http://www.publicsafety.gc.ca/cnt/cntrng-crm/crm-prvntn/fndng-prgrms/index-en.aspx.

Finally, in support of community safety well-being planning, the ministry offers the Risk-Driven Tracking Database (RTD) free of charge to interested communities. The RTD provides a standardized means of gathering de-identified information on situations of elevated risk for communities that have implemented multi-sectoral risk intervention models (such as Situation Tables). It is one tool that enables the collection data about local priority risks and evolving trends to assist with the community safety and well-being planning process.

Thank you for writing.

Sincerely,

Marie-France Lalonde

Mamae

Minister

Carolynn Errett

From:

Diane Smithson

Sent:

Tuesday, January 09, 2018 4:38 PM

To:

Anne Mason; Denzil Ferguson; Jane Torrance; Neil MacLeod; Shaun McLaughlin

Cc:

Carolynn Errett

Subject:

FW: 17-12-13 - Joint Police Services Board Meeting

Attachments:

17-10-04 - Joint Police Services Board - Minutes.docx; 17-12-13 - Joint Police Services

Board - Agenda.pdf; 17-06-28 - Joint Police Services Board - Minutes.pdf

Subject: FW: 17-12-13 - Joint Police Services Board Meeting

Good Afternoon,

I am resending my email from November 20th which includes various attachments because at the December Joint PSB Meeting it was mentioned that members would like a copy of the "Moving Upstream" article mentioned by Montague at the October Joint meeting. This article was attached to the October 4th Minutes on page 45 (see attached). Please pass on this email to your Board or CPAC members.

Let me know if they require anything else.

Thanks,

Amanda Mabo, Clerk

Tay Valley Township 217 Harper Road, Perth, ON K7H 3C6 T: 613-267-5353 ext. 130 or 1-800-810-0161

F: 613-264-8516

E: <u>clerk@tayvalleytwp.ca</u> <u>www.tayvalleytwp.ca</u>

This email may contain privileged and confidential information intended only for the individual or entity named in the message. If the reader of this message is not the intended recipient, or the agent responsible to deliver it to the intended recipient, you are hereby notified that any review, dissemination, distribution or copying of this communication is prohibited. If this communication was received in error, please notify us by reply email and delete the original message.

From: TVT Clerk

Sent: Monday, November 20, 2017 2:13 PM

To: 'Neil Fennell'; 'Needham, Derek (JUS) (Derek.Needham@ontario.ca)'; Brian Campbell; Cassandra McGregor; Diane Smithson; Jasmin Ralph; LHClerk ADM (Lanark Highlands); 'Sally Smith (secretary.perthpsb@perth.ca)'; 'Jim Graff (igraff.perth@qmail.com)'; 'Les Reynolds'; Louis Antonakos; 'maureentowaij@storm.ca'

Cc: TVT Corporate Assistant; TVT Deputy Clerk

Subject: 17-12-13 - Joint Police Services Board Meeting

Good Afternoon,

Please find attached the following:

- Joint PSB Meeting Agenda December 13th, 2017 9:30 a.m.
- Draft Joint PSB Minutes October 4th, 2017
- Approved Joint PSB Minutes June 28th, 2017

Please RSVP by Friday, December 1st to corporateassistant@tayvalleytwp.ca

Thanks,

Amanda Mabo, Clerk

Tay Valley Township 217 Harper Road, Perth, ON K7H 3C6 T: 613-267-5353 ext. 130 or 1-800-810-0161

F: 613-264-8516

E: <u>clerk@tayvalleytwp.ca</u> www.tayvalleytwp.ca

This email may contain privileged and confidential information intended only for the individual or entity named in the message. If the reader of this message is not the intended recipient, or the agent responsible to deliver it to the intended recipient, you are hereby notified that any review, dissemination, distribution or copying of this communication is prohibited. If this communication was received in error, please notify us by reply email and delete the original message.



MOVING UPSTREAM

Rethinking crime prevention at the municipal level



By most standards, Canada is a pretty safe country. And, Canada is continuing to get safer, as the national crime rate has been decreasing since the 1990s, with a small increase in 2003 and 2015.1 The level of safety in communities and cities becomes clear when compared to other countries. In Canada, we often compare ourselves to the U.S. Overall, the U.S. and Canada have very different crime rates. For example, the homicide rate in Canada is less than a third of that in the U.S. (1.5 versus five homicides per 100,000 people per year). By this comparison, Canada looks incredibly safe. Yet, when compared to European countries such as England, Germany, and Sweden, with homicide rates of one homicide per 100,000 people per year, it becomes clear that Canada could do better.

Setting the Stage with the Right Questions

The question then becomes: what is the most efficient and effective way to reduce crime?

We now have evidence that municipalities across the country can

 Mary Allen (2016), Police-reported crime statistics in Canada, 2015. Statistics Canada. lower Heat come and vietmissation rates without increasing attachment in Howard proporties of the thing or attaches with an extent

municipalities investing in evidence-based prevention programs and initiatives; more specifically, by investing in young people through social development with municipal government. An example of investing in young people is Le Club de L'Espoir (featured in the April 2017 issue of Municipal World), which provides extracurricular programming for financially disadvantaged youth in a Montreal community. Increasing crime prevention locally will also help control the rising costs of enforcement, as it will decrease crime and victimization.

Why should municipalities care? Well, it has long been established that municipalities play a significant role in preventing crime. They are well positioned to coordinate and direct multi-sectoral services to areas where those services are most needed.

The Cost of Crime and Enforcement

Crime and victimization are costly. In Canada, harm from interpersonal crime costs approximately \$55 billion annually (this includes loss of property and wages, health care costs, as well as pain, suffering, and trauma). In the municipal context, for every 100,000 people, the accumulated costs due to crime are estimated at \$150 million – for a municipality of one million people, crime costs are \$1.5 billion.

Due to increasing police costs, enforcement adds an additional layer of cost to municipalities, despite declining crime across Canada. In fact, across the country, approximately 60 percent of policing costs are paid by municipal property taxes. Furthermore, between 2002 and 2012, policing costs have increased at a rate of 43 percent above inflation. For many municipalities, this poses a challenge best described by the Federation of Canadian Municipalities in 2016 as "unsustainable growth in policing and public safety costs for municipalities," which is "... crowding out other essential services such as early intervention and crime prevention programs."

FELIX MUNGER is the Managing Consultant for the Canadian Municipal Network on Crime Prevention. A long-time advocate of cohesive, just, and inclusive communities, Felix and his team members at the Sustainable Societies Consulting Group focus their work on social and environmental sustainability. He can be reached at <felix@safercities.ca>.

October 2017

MUNICIPAL WORLD



What Works to Prevent Crime?

It is important to note that many of us have an inherent bias that suggests more police results in less crime. However, rising expenditures on enforcement do not reduce common crime. The Council of Canadian Academies indicates that if per capita numbers of police officers and expenditures on enforcement were linked to crime rates, the U.S. should be one of the safest countries. This does not mean there is no role for enforcement in working toward creating safe communities; enforcement is a key component in any strategy. But, it must be considered simply as one component, working together with many others.

So, if increasing enforcement is not the answer, what prevents crime? The health care system has long shown that prevention is better and more cost effective than treatment. This same principle applies to crime. In fact, we know today that well-coordinated and well-funded crime prevention programs and initiatives that address the risk factors of crime (e.g., attitudes toward women, motivations to offend, poverty, neigh-

bourhood conditions, and social exclusion) increase the quality of life of those living in Canada, while simultaneously offering savings for taxpayers. Many national and international organizations (e.g., the U.S. Department of Justice and the World Health Organization) have evaluated the impacts of such programs and have provided a large and growing evidence base. They conclude that tackling the risk factors that cause crime is by far the most effective and fiscally responsible way to reduce crime.

The 4th R program (developed in London, Ontario) prevents sexual and dating violence by adding a relationship dimension to the traditional three Rs of high school curricula: Reading, wRiting, and aRithmetic. At a cost of just \$16 per student, a random control trial (in 22 schools with over 1,700 students) produced a 25 percent reduction in dating violence.

Another good example is from Kirkholt in the United Kingdom. The multi-sectoral neighbourhood watch program, combined with initiatives focused on reducing the motivation to commit crime (e.g., provision of work programs, school-based crime prevention programs, better infor-

mation for probation officers and courts, and the establishment of a credit union), resulted in a 75 percent reduction of residential break-ins within four years.

Of course, diversion programs such as assisted outpatient treatment, drug courts, as well as the HUB/COR model out of Prince Albert, have proven effective for lowering reoffending and are at the forefront of many municipal plans.

Advancing Crime Prevention

Based on experiences across Canada as well as national and international reports, well-planned municipal approaches to crime can significantly reduce street, intimate partner, and other interpersonal violence. Municipal approaches are often guided by a municipal crime prevention office that facilitates collaborative action and engages communities to: adapt evidence-based crime prevention programming to the local context; support efforts that contribute to a crime prevention agenda; and provide education, training, and a place for knowledge exchange.

Below are two Canadian examples.

Waterloo Region

The Waterloo Region Crime Prevention Council (WRCPC) started in 1994 with a motion to regional council to establish a crime prevention task force to advise on crime prevention challenges and opportunities and mobilize multiple sectors such as schools, restorative justice agencies, and many others. Twenty years later, the WRCPC is made up of seven staff in a central office that is core funded by the regional government, including persons working on community engagement, research, and communications.

CRIME, cont'd on p. 36

On the hunt for an article from a past issue?

Find it NOW with Municipal World's extensive online index at

www.municipalworld.com/articles.php

mobility, contributes heavily to my being able to make these choices. And, perhaps some of my personal trajectory has been influenced in a Newtonian way by the nature of the professional opportunities I perceived around me. After all, if all you have is a hammer (or a short window of opportunity), everything looks like a nail (and you should pounce while you can). However, it would take both hands and feet (and many more) for me to count the number of peers who have been put in precarious and perpetual contract positions that make it impossible for them to consider home ownership or even going to the dentist, often for years on end

when they were originally only supposed to have an 18-month contract that was expected to evolve into something more permanent – but just kept being replaced by another short-term contract. It's time to seriously consider what this kind of perpetual motion machine does to our institutions, our communities, and our people.

I grew up hearing my dad say that not making a choice is still a choice — because something else will make the decision for you, whether it's someone else or simply opportunities lost to time — and you will very likely not like the choice made for you but not by you. I also grew up hearing

my mother repeat a phrase from her mother: "People will cool off in the water they got hot in" - which is to say, sometimes a little time and distance can help take the sting and urgency out of something that isn't really a crisis. These two approaches might seem counter to each other, but really, they play to differing sides of the inertia coin. And, sometimes you have to flip that coin to get to the right course of action (or inaction, as it were). It seems to me that, collectively, we made some choices about staffing our organizations when the water was hot, and now we need to figure out what we're going to do now that it's cooled off. MW

CRIME, cont'd from p. 26

Most importantly, the in-kind support and investment from the community partners far outweigh the investment from the regional government. Over the past 20 years, this small backbone office has greatly mobilized community to go further upstream and create a culture of social development for crime prevention. A multi-sector community board, representing many of the agencies that have the capacity to contribute to a broader crime prevention agenda, also supports the WRCPC <www.preventingcrime.ca>.

City of Red Deer

Following the convening of a community safety committee to develop the first local strategy for community safety and crime prevention in 2014, the City of Red Deer approved \$100,000 in one-time funding to begin implementing an approach

This article is based on a number of different Canadian Municipal Network on Crime Prevention (CMNCP) documents, including those produced by staff from the University of Ottawa on behalf of CMNCP.

that includes broad-based strategies such as education, prevention, and intervention toward the vision of a safe community. Some of the key components of the strategy include the creation of a Centre of Responsibility to serve as a steward of community safety, as well as a hub to focus on immediate interventions needed in the community.

Suggestions for Municipalities

Municipalities can take important steps toward preventing crime in their communities:

- * create a crime prevention task force;
- develop a safety diagnosis;
- develop a community safety plan;
- implement a backbone organization to coordinate crime prevention efforts;
 and
- create multi-sectoral partnerships to address crime prevention (ideally such partnerships include health, social services, police, community members, businesses, education, etc.).2

Investing as little as 0.1 percent of Canada's GDP in evidence-based prevention strategies today can reduce the harm of interpersonal violence by at least 50 percent in about 10 years.

The Canadian Municipal Network on Crime Prevention (CMNCP)

For over 10 years, members of CMNCP have fostered community safety and wellbeing through crime prevention strategies that complement enforcement and the criminal justice system. As a community of practice, CMNCP member municipalities:

- have access to evidence on effective crime prevention strategies;
- share best and promising crime prevention practices;
- learn from the practical experiences of other members; and
- collaboratively work toward greater investment in effective crime prevention from all orders of government.

By joining CMNCP, municipalities can also help the call on the provincial, territorial, and federal governments to increase investment in local crime prevention strategies. **MW**

^{2 &}lt;www.safercties.ca>.

Carolynn Errett

From:

Diane Smithson

Sent:

Tuesday, February 27, 2018 4:00 PM

To:

Carolynn Errett

Subject:

FW: AMO Policy Update - AMO Makes Submission on Policing - Bill 175, Safer Ontario

Act

Subject: AMO Policy Update - AMO Makes Submission on Policing - Bill 175, Safer Ontario Act

February 12, 2018

AMO Makes Submission on Policing - Bill 175, Safer Ontario Act

The Association of Municipalities of Ontario has made a written submission to the Standing Committee on Justice Policy concerning Bill 175, Safer Ontario Act, 2017.

The full submission is available <u>here</u>. AMO also supports the call of the Ontario Association of Police Service Boards (OAPSB) that Boards be assured access to professional advice when at the bargaining table negotiating collective agreements. AMO also supports the measures included in Schedules 2-4 which focus on oversight agencies and processes.

Ontarians pay the highest policing costs in the country. Democratically elected local officials must provide for the full range of municipal services that keep Ontarians safe and healthy. That includes, but is not limited to, the financial needs of police services across the province and the OPP's municipal mandate.

AMO encourages municipal governments to make written submissions to the Committee to reinforce the above themes and/or share other municipal concerns. A request to make an oral presentation is due February 16 by 10:00am; written submissions are due March 1 by 6:00pm. Hearing details are available here.

Areas of the bill of keen interest to municipal leaders include the following:

1. Mandating municipalities to develop Community Safety and Well-Being Plans (Part VIII, Section 187)

Proposed Municipal Changes:

- 1. Limit the scope of this mandate based on the size of a municipality or where an acute local public safety need exists.
- 2. Require participation of the Police Chief (or police service representatives).
- 3. Instead of legislation that punishes municipalities for non-compliance, encourage the development of such plans through outreach and financial support.

2. Civilianization (Use of Personnel, Part III, Section 13)

Proposed Municipal Changes:

- 1. Permit the civilianization of court security and prisoner transportation functions.
- 2. Permit the civilianization of all specific functions listed in the Bill to include corporate entities.
- 3. Permit the civilianization of minor property offences, directing traffic, and crime scene security.

3. Consolidation of OPP Police Service Boards and Role (Schedule 1, Part V)

Proposed Municipal Changes:

- 1. Provide assurance in law that all municipalities will be represented on OPP Boards.
- 2. Provide some greater assurance in law that powers of an OPP Board are as similar as possible to those of an own-force board.
- 3. The OPP Police Governance Advisory Council should establish a mechanism to receive and provide advice to the Minister of Community Safety and Correctional Services and the President of the Treasury Board with respect to the fiscal position of municipal governments to inform the government's bargaining position with the Ontario Provincial Police Association.

4. Police Service Boards (Part IV, own force)

Proposed Municipal Changes:

- 1. Either mandate diversity plans for both police service boards and police services or strike diversity plan requirement for boards.
- 2. Require in law that the provincial government expedite the appointment of its representatives to boards and in so doing, increase the diversity on a Police Service Board. This is consistent with the findings of shortcomings and delays noted by the Auditor General of Ontario's report on Public Appointments.
- 3. Diminish restrictions on former police officers servicing on a board to within one year of employment by a service.

5. Establishment of a Provincial Inspector General (Part VI)

Proposed Municipal Changes:

- 1. Supporting boards in fulfilling their function should be a mandate of this office.
- 2. The Inspector General should be an independent office of the Legislative Assembly.

6. Suspension without Pay (Part IX, Section 150)

Proposed Municipal Changes:

1.	AMO support further amendments which ensure the ability of a Chief to maintain discipline within the police service.			
7. Waterways Policing (Part III, Section 6)				
Prop	osed Municipal Changes:			
1.	Provide greater legislative clarity to avoid overlap with waterways currently policed by the OPP.			
AMC 323.	Contact: Matthew Wilson, Senior Policy Advisor, mwilson@amo.on.ca , 416-971-9856 ext.			
	IMER: Any documents attached are final versions. AMO assumes no responsibility for any discrepancies that may have been itted with this electronic version. The printed versions of the documents stand as the official record.			
OPT-OL	JT: If you wish to opt-out of these email communications from AMO please <u>Click Here</u> .			
į				

PROTECTION TO PERSONS AND PROPERTY POLICE 2017

	BUDGET ITEM	17 BUDGET	17 ACTUAL	
1-211-0221-1130 1-211-0221-1150 1-211-0221-1170 1-211-0221-2110 1-211-0221-2120 1-211-0221-2170 1-211-0221-2180	SALARIES SALARIES & WAGES-STUDENT OTHER HONORARIUM VACATION PAY EI CPP EHT WSIB	- 800.00 - - - - -	0.00 700.00 0.00 0.00 0.00 0.00 0.00	
1-211-0221-3140	MATERIALS & SUPPLIES OTHER - M & S	5,250.00	324.96	
1-211-0221-5120 1-211-0221-5180 1-211-0221-5370 1-211-0221-5390 1-211-0221-5400 1-211-0221-5220 1-211-0221-7730	SERVICES & RENTS TELEPHONE TRAVELLING EXP OPP CONTRACT SPECIAL POLICING- OTHER DAYS SPECIAL POLICING- RIDE PROGRAM ASSOC. & CONVENT. TO RESERVES	650.00 1,200.00 1,820,732.00	658.28 1,638.85 1,820,736.00 0.00 0.00 3,209.12 17,260.26	
	TOTAL	1,833,132.00	1,844,527.47	
REVENUES				
1-105-1058-0695 1-107-9407-0010 1-105-1055-0950	POLICE - OTHER FINES - PARKING PROV GRANTS - RIDE	0.00 7,500.00 0.00	1,402.50 12,985.80 0.00	
	TOTAL	7,500.00	14,388.30	